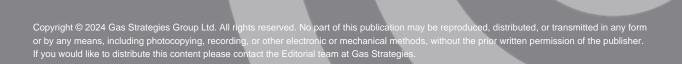


25 April 2024





# **Contents**

Pricewatch | 2 Jul 2020 | Gas Matters Today Publication date: 02 July 2020

### **Gas Strategies Group**

10 Saint Bride Street London UK EC4A 4AD

ISSN: 0964-8496

T: +44(0) 20 7332 9900 W: www.gasstrategies.com Twitter @GasStrategies



#### **Editorials**

+44(0) 20 7332 9957 editor@gasstrategies.com

## **Subscriptions**

+44(0) 20 7332 9976 subscriptions@gasstrategies.com



# Pricewatch | 2 Jul 2020 | Gas Matters Today

# **Get the inside line.** Take a free trial of Gas Strategies Information Services:

- Full access to Gas Matters, Gas Matters Today & LNG Business Review
- Access to our fully searchable archives containing
- Daily, weekly and monthly newsletters bringing the latest news and features to your inbox
- · Gas Strategies iOS app

Free trial code GS20

Complimentary access

[1]

UK and European natural gas hubs fell back on Wednesday, as front-month NBP lost 3.1% to hit the equivalent of USD 1.96/MMBtu and Dutch TTF lost 4.9% to close at USD 1.93/MMBtu. US benchmark Henry Hub also fell 4.6% to close at USD 1.67/MMBtu, while CME's JKM futures rose 2.3% to close at USD 2.20/MMBtu, erasing Tuesday's losses.

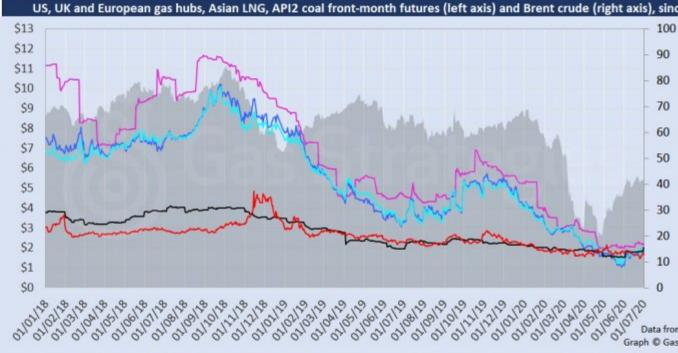
The European carbon price also extended gains, with ETS allowances (EUAs) rising 2.7% yesterday to close at EUR 27.65/tonne. Month-ahead EUA futures have shaken off the pandemic, rising 44% since late March.

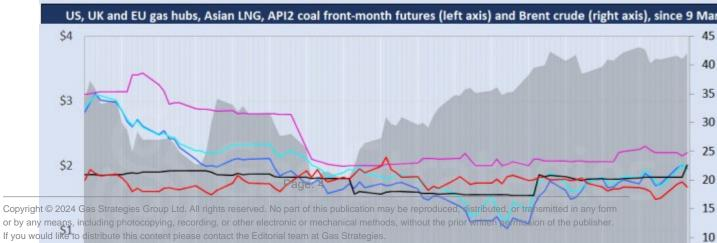
Crude oil prices notched up modest gains, as global benchmark Brent and US benchmark WTI rose 2.1% and 1.4% to close at USD 42.03/barrel and USD 39.82/barrel, respectively. Both benchmarks were trading up by more than 1% on Thursday morning on US oil storage data showing a larger than expected drawdown, indicating demand remains resilient in the face of surging Covid-19 infections in several states.

Front-month futures and indexes at last close with day-on-day changes (click to enlarge):



Front-month futures/index	01/07/2020	30/06/2020	Daily +/- (\$)	Daily
Henry Hub (\$/MMBtu)	1.67	1.75	-0.08	
NBP (\$/MMBtu)	1.96	2.01	-0.04	
NBP (£p/th)	15.72	16.22	-0.50	
Henry Hub-NBP spread	0.29	0.26	0.04	
TTF (\$/MMBtu)	1.93	2.03	-0.09	
TTF (€/MWh)	5.86	6.16	-0.30	
Henry Hub-TTF spread	0.26	0.28	-0.01	
JKM (\$/MMBtu)	2.20	2.15	0.05	
TTF-JKM spread	0.27	0.12	0.14	
Henry Hub-JKM spread	0.53	0.40	0.13	
Brent (\$/barrel)	42.03	41.15	0.88	
WTI (\$/barrel)	39.82	39.27	0.55	
Brent-WTI spread (\$/barrel)	2.21	1.88	0.33	
API2 Coal (\$/tonne)	50.25	45.59	4.66	
API2 Coal (S/MMBtu)	2.01	1.82	0.19	
EU CO₂ emissions allowances (€/tonne)	27.65	26.91	0.74	







[2]

Time references based on London GMT. Brent, WTI, NBP, TTF and EU CO2 data from ICE. Henry Hub, JKM and API2 data from CME. Prices in USD/MMBtu based on exchange rates at last market close. All monetary values rounded to nearest whole cent/penny. Text and graphic copyright © Gas Strategies, all rights reserved.







+44 (0) 20 7332 9900 consult@gasstrategies.com



# **Alphatania Training**

+44 (0) 20 7332 9910 training@gasstrategies.com



## **Information Services**

+44 (0) 20 7332 9976 subscriptions@gasstrategies.com