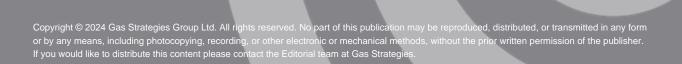


25 April 2024





Contents

Pricewatch | 13 Jul 2020 | Gas Matters Today Publication date: 13 July 2020

Gas Strategies Group

10 Saint Bride Street London UK EC4A 4AD

ISSN: 0964-8496

T: +44(0) 20 7332 9900 W: www.gasstrategies.com Twitter @GasStrategies



Editorials

+44(0) 20 7332 9957 editor@gasstrategies.com

Subscriptions

+44(0) 20 7332 9976 subscriptions@gasstrategies.com



Pricewatch | 13 Jul 2020 | Gas Matters Today

Get the inside line. Take a free trial of Gas Strategies Information Services:

- Full access to Gas Matters, Gas Matters Today & LNG Business Review
- Access to our fully searchable archives containing
- Daily, weekly and monthly newsletters bringing the latest news and features to your inbox
- Gas Strategies iOS app

Free trial code GS20

Complimentary access

[1]

The 'European premium' for natural gas vanished again on Friday, after month-ahead futures contracts on UK NBP and Dutch TTF both fell by around 5% to close at USD 1.73/MMBtu and USD 1.82/MMBtu, respectively. The front-month contract on US benchmark Henry Hub rose 1.5% to USD 1.81/MMBtu, settling above the UK wholesale price for the first time since 11 June 2020 and one cent below the continental European gas price.

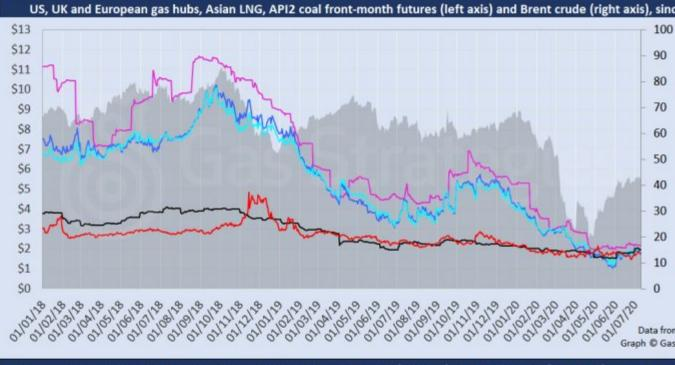
Crude oil prices bounced back on Friday to recover Thursday's losses, as global benchmark Brent and US benchmark WTI both rose more than 2% to hit USD 43.24/barrel and USD 40.5/barrel, respectively. Both rose as much as 2-3% over the weekend.

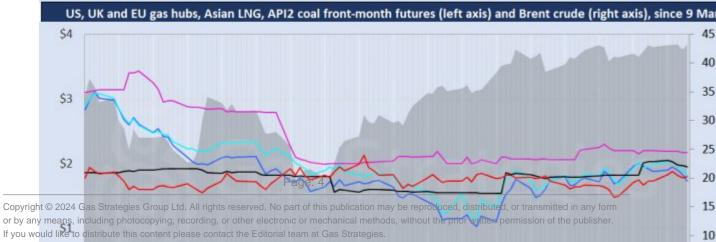
The European carbon price returned to growth in Friday's session, with the month-ahead futures contract for ETS carbon allowances (EUAs) rising 1.5% to EUR 28.96/tonne.

Front-month futures and indexes at last close with day-on-day changes (click to enlarge):



| Front-month futures/index | 10/07/2020 | 09/07/2020 | Daily +/- (\$) | Daily |
|---------------------------------------|------------|------------|----------------|-------|
| Henry Hub (\$/MMBtu) | 1.81 | 1.78 | 0.03 | |
| NBP (S/MMBtu) | 1.73 | 1.83 | -0.10 | |
| NBP (£p/th) | 13.67 | 14.51 | -0.84 | |
| Henry Hub-NBP spread | -0.08 | 0.05 | -0.13 | |
| TTF (\$/MMBtu) | 1.82 | 1.91 | -0.09 | |
| TTF (€/MWh) | 5.48 | 5.76 | -0.28 | |
| Henry Hub-TTF spread | 0.01 | 0.13 | -0.12 | |
| JKM (\$/MMBtu) | 2.18 | 2.17 | 0.00 | |
| TTF-JKM spread | 0.36 | 0.26 | 0.10 | |
| Henry Hub-JKM spread | 0.37 | 0.39 | -0.02 | |
| Brent (\$/barrel) | 43.24 | 42.35 | 0.89 | |
| WTI (\$/barrel) | 40.55 | 39.62 | 0.93 | |
| Brent-WTI spread (\$/barrel) | 2.69 | 2.73 | -0.04 | |
| API2 Coal (\$/tonne) | 48.85 | 49.20 | -0.35 | |
| API2 Coal (S/MMBtu) | 1.95 | 1.97 | -0.01 | |
| EU CO₂ emissions allowances (€/tonne) | 28.96 | 28.54 | 0.42 | |







[2]

Time references based on London GMT. Brent, WTI, NBP, TTF and EU CO2 data from ICE. Henry Hub, JKM and API2 data from CME. Prices in USD/MMBtu based on exchange rates at last market close. All monetary values rounded to nearest whole cent/penny. Text and graphic copyright © Gas Strategies, all rights reserved.







+44 (0) 20 7332 9900 consult@gasstrategies.com



Alphatania Training

+44 (0) 20 7332 9910 training@gasstrategies.com



Information Services

+44 (0) 20 7332 9976 subscriptions@gasstrategies.com