

27 April 2024

Copyright © 2024 Gas Strategies Group Ltd. All rights reserved. No part of this publication may be reproduced, distributed, or transmitted in any form or by any means, including photocopying, recording, or other electronic or mechanical methods, without the prior written permission of the publisher. If you would like to distribute this content please contact the Editorial team at Gas Strategies.



Contents

Pricewatch | 02 Sep 2020 | Gas Matters Today Publication date: 02 September 2020

Gas Strategies Group

10 Saint Bride Street London UK EC4A 4AD

ISSN: 0964-8496

T: +44(0) 20 7332 9900 W: www.gasstrategies.com Twitter @GasStrategies



Editorials

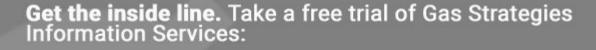
+44(0) 20 7332 9957 editor@gasstrategies.com

Subscriptions

+44(0) 20 7332 9976 subscriptions@gasstrategies.com



Pricewatch | 02 Sep 2020 | Gas Matters Today



- Full access to Gas Matters, Gas Matters Today & LNG Business Review
- Access to our fully searchable archives containing
- Daily, weekly and monthly newsletters bringing the latest news and features to your inbox
- Gas Strategies iOS app

Free trial code GS20

Complimentary access

[1]

The month-ahead US natural gas price fell on Tuesday on lower demand resulting from the devastation caused by Hurricane Laura and cooler weather that is expected to hit the US Gulf Coast in the wake of the storm. Lower US LNG feedgas volumes also helped push October-dated Henry Hub down by 3.9%, settling at USD 2.53/MMBtu.

CME's JKM Asian LNG futures contract also made headway, rising 1.8% to close at USD 4.30/MMBtu. Reports suggest Chinese LNG buyers are actively securing cargoes for delivery in the northern hemisphere winter. European gas hubs NBP and TTF made marginal gains to close at USD 3.90/MMBtu and USD 3.95/MMBtu, respectively.

Crude oil prices shook off post-hurricane bearish sentiment thanks to positive economic data and signs of a slower acceleration in OPEC+ output than anticipated after the cartel agreed to increase daily output in August. Brent rose 0.7% and WTI gained 0.4% to hit USD 45.58/barrel and USD 42.76/barrel, respectively.

The European carbon price fell further yesterday, with the month-ahead futures contract for ETS carbon allowances (EUAs) losing 3.2% to hit EUR 27.72/tonne.

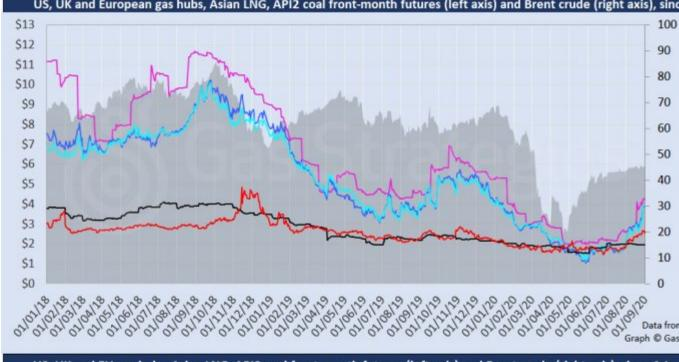
Front-month futures and indexes at last close with day-on-day changes (click to enlarge):

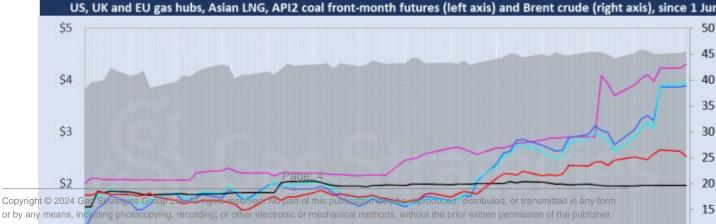
Copyright © 2024 Gas Strategies Group Ltd. All rights reserved. No part of this publication may be reproduced, distributed, or transmitted in any form or by any means, including photocopying, recording, or other electronic or mechanical methods, without the prior written permission of the publisher. If you would like to distribute this content please contact the Editorial team at Gas Strategies.

Page: 3

Gas Strategies

Front-month futures/index	01/09/2020	31/08/2020	Daily +/- (\$)	Dail
Henry Hub (\$/MMBtu)	2.53	2.63	-0.10	
NBP (\$/MMBtu)	3.90	3.87	0.03	
NBP (£p/th)	29.11	28.95	0.16	
Henry Hub-NBP spread	1.37	1.24	0.13	
TTF (\$/MMBtu)	3.95	3.93	0.01	
TTF (€/MWh)	11.30	11.24	0.06	
Henry Hub-TTF spread	1.42	1.30	0.12	
JKM (\$/MMBtu)	4.30	4.23	0.08	N.
TTF-JKM spread	0.35	0.29	0.06	100
Henry Hub-JKM spread	1.77	1.60	0.18	
Brent (\$/barrel)	45.58	45.28	0.30	
WTI (\$/barrel)	42.76	42.61	0.15	
Brent-WTI spread (\$/barrel)	2.82	2.67	0.15	
API2 Coal (\$/tonne)	49.03	49.03	0.00	
API2 Coal (S/MMBtu)	1.96	1.96	0.00	
EU CO ₂ emissions allowances (€/tonne)	27.72	28.64	-0.92	





If you would like to distribute this content please contact the Editorial team at Gas Strategies.

- 10



[2]

Time references based on London GMT. Brent, WTI, NBP, TTF and EU CO2 data from ICE. Henry Hub, JKM and API2 data from CME. Prices in USD/MMBtu based on exchange rates at last market close. All monetary values rounded to nearest whole cent/penny. Text and graphic copyright © Gas Strategies, all rights reserved.

Copyright © 2024 Gas Strategies Group Ltd. All rights reserved. No part of this publication may be reproduced, distributed, or transmitted in any form or by any means, including photocopying, recording, or other electronic or mechanical methods, without the prior written permission of the publisher. If you would like to distribute this content please contact the Editorial team at Gas Strategies.

Page: 5





Consulting

+44 (0) 20 7332 9900 consult@gasstrategies.com



Alphatania Training

+44 (0) 20 7332 9910 training@gasstrategies.com



Information Services

+44 (0) 20 7332 9976 subscriptions@gasstrategies.com

Copyright © 2024 Gas StrategiesGroup Ltd. Gas Strategies Group Limited is a company registered in England and Wales under company number 2225820. Gas Strategies is the trading name of Gas Strategies Group Limited. Registered company address: 10 St Bride Street, London, EC4A 4AD