

19 April 2024

Copyright © 2024 Gas Strategies Group Ltd. All rights reserved. No part of this publication may be reproduced, distributed, or transmitted in any form or by any means, including photocopying, recording, or other electronic or mechanical methods, without the prior written permission of the publisher. If you would like to distribute this content please contact the Editorial team at Gas Strategies.



Contents

Pricewatch | 11 Nov 2020 | Gas Matters Today Publication date: 11 November 2020

Gas Strategies Group

10 Saint Bride Street London UK EC4A 4AD

ISSN: 0964-8496

T: +44(0) 20 7332 9900 W: www.gasstrategies.com Twitter @GasStrategies



Editorials

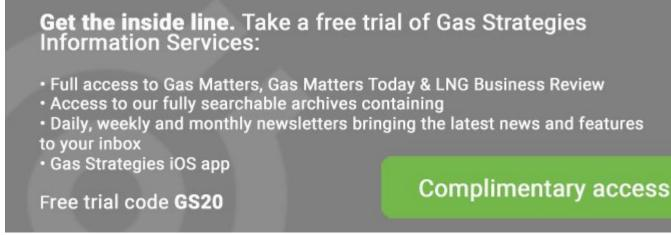
+44(0) 20 7332 9957 editor@gasstrategies.com

Subscriptions

+44(0) 20 7332 9976 subscriptions@gasstrategies.com



Pricewatch | 11 Nov 2020 | Gas Matters Today



[1]

The prolonged euphoria over Pfizer's promising Sars-Cov-2 vaccine buoyed markets into Tuesday, with Brent and WTI gaining another 2.9% and 2.7% to close at USD 43.61/barrel and USD 41.36/barrel, respectively. Optimistic sentiment appeared to continue into Wednesday, as both benchmarks opened today's session more than 3% higher.

The European carbon price could not sustain its gains, however, as month-ahead ETS allowance (EUA) futures fell 1.2% to close at EUR 26.23/tonne.

US gas benchmark Henry Hub's front month contract leapt back into life, rising 3.1% to close the session at USD 2.95/MMBtu, while European gas hubs UK NBP and Dutch TTF diverged in yesterday's session. CME's December-dated JKM futures contract was again unchanged at USD 6.91/MMBtu.

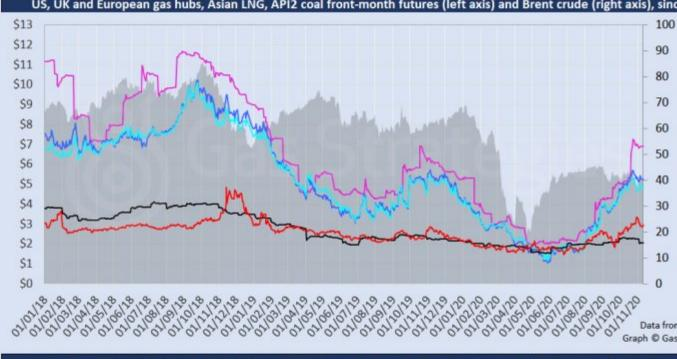
Front-month futures and indexes at last close with day-on-day changes (click to enlarge):

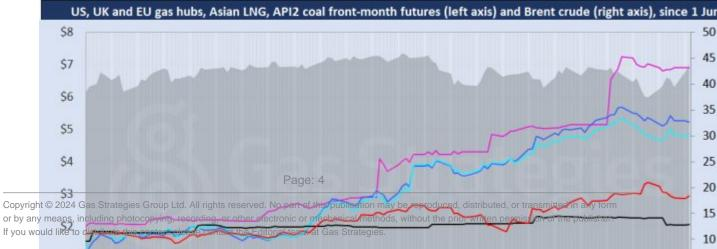
Copyright © 2024 Gas Strategies Group Ltd. All rights reserved. No part of this publication may be reproduced, distributed, or transmitted in any form or by any means, including photocopying, recording, or other electronic or mechanical methods, without the prior written permission of the publisher. If you would like to distribute this content please contact the Editorial team at Gas Strategies.

Page: 3

Gas Strategies

| Front-month futures/index | 10/11/2020 | 09/11/2020 | Daily +/- (\$) | Dail |
|---------------------------------------|------------|------------|----------------|------|
| Henry Hub (\$/MMBtu) | 2.95 | 2.86 | 0.09 | |
| NBP (\$/MMBtu) | 5.23 | 5.26 | -0.02 | |
| NBP (£p/th) | 39.53 | 39.72 | -0.19 | |
| Henry Hub-NBP spread | 2.28 | 2.40 | -0.11 | |
| TTF (\$/MMBtu) | 4.86 | 4.79 | 0.07 | |
| TTF (€/MWh) | 14.04 | 13.85 | 0.18 | |
| Henry Hub-TTF spread | 1.91 | 1.93 | -0.02 | |
| JKM (\$/MMBtu) | 6.91 | 6.91 | 0.00 | |
| TTF-JKM spread | 2.05 | 2.12 | -0.07 | |
| Henry Hub-JKM spread | 3.96 | 4.05 | -0.09 | |
| Brent (\$/barrel) | 43.61 | 42.40 | 1.21 | |
| WTI (\$/barrel) | 41.36 | 40.29 | 1.07 | |
| Brent-WTI spread (\$/barrel) | 2.25 | 2.11 | 0.14 | |
| API2 Coal (\$/tonne) | 51.35 | 51.05 | 0.30 | |
| API2 Coal (S/MMBtu) | 2.05 | 2.04 | 0.01 | |
| EU CO₂ emissions allowances (€/tonne) | 26.23 | 26.55 | -0.32 | |





S1



[2]

Time references based on London GMT. Brent, WTI, NBP, TTF and EU CO2 data from ICE. Henry Hub, JKM and API2 data from CME. Prices in USD/MMBtu based on exchange rates at last market close. All monetary values rounded to nearest whole cent/penny. Text and graphic copyright © Gas Strategies, all rights reserved.

Copyright © 2024 Gas Strategies Group Ltd. All rights reserved. No part of this publication may be reproduced, distributed, or transmitted in any form or by any means, including photocopying, recording, or other electronic or mechanical methods, without the prior written permission of the publisher. If you would like to distribute this content please contact the Editorial team at Gas Strategies.

Page: 5





Consulting

+44 (0) 20 7332 9900 consult@gasstrategies.com



Alphatania Training

+44 (0) 20 7332 9910 training@gasstrategies.com



Information Services

+44 (0) 20 7332 9976 subscriptions@gasstrategies.com

Copyright © 2024 Gas StrategiesGroup Ltd. Gas Strategies Group Limited is a company registered in England and Wales under company number 2225820. Gas Strategies is the trading name of Gas Strategies Group Limited. Registered company address: 10 St Bride Street, London, EC4A 4AD